





WMB3F/B - FilterFlow Wall Mounted Automatic Fill Boiler - Black Glass -W 300 mm - 3.0 kW The FilterFlow Automatic Wall Mounted Water Boiler is designed for small spaces and provides hot water on tap 24/7 as well as a built-in water filtration system.

- High quality boiling water on tap 24 hours a day
- Wall mounted, compact design
- Built-in water filtration system improves water quality and reduces scale build-up. High volume, easy change FilterFlow cartridge

Specifications

Specifications			
Summary		Power and Performance	
Range Name	FilterFlow	Hot and Cold Water Output	No
Power Type	Electric	Rapid Draw Off Litres	3.5
Unit Type	Wall-mounted	Total Power kW	3.0
Available in UK Only	No	Temperature Range °C	70 - 96
UK Warranty	2 Years Parts and Labour Warranty	IP Rating	IP23
Export Warranty	Contact your local dealer	Rapid Draw Off Cups	23
GTIN Code	5056105101406	Hourly Output Litres	31
		Hourly Output Cups	205
Key Specifications		Weights and Dimensions	
Capacity Litres	3.5	Unit Height (External) mm	418
Outlet	Single-tap	Unit Width (External) mm	300
Dispense Lock	No	Unit Depth (External) mm	185
WRAS Approved	Yes	Net Weight Kg	8.7
Supply Connections		Shipping	
Requires Installation	Yes	Packed Weight Kg	10.5
UK 3 Pin Plug	No	Packed Height cm	42
Requires Hardwiring	Yes	Packed Width cm	48
Electrical Supply Rating Watts	3,000	Packed Depth cm	38
Single Phase Amps	13.0		
Single Phase Voltage	230		
Water Connection BSPT	3/4"		
Water Connection Pressure Bar	1.0 - 8.0		

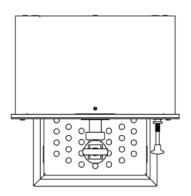
Available Accessories

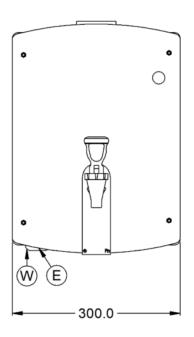
DP10	DESCALER POWDER
DR72	WMB3F DRIP TRAY
FC02	FILTER CARTRIDGE - 1 MICRON

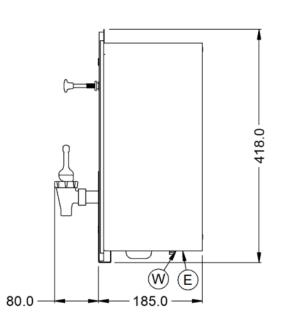
Technical Picture













Lincat Limited

Whisby Road,

Lincoln, LN6 3QZ,

United Kingdom

Omicoa mingaom

Company No: 2175448

A member company of

Customer Care

Tel: +44 1522 875500

Email: care@lincat.co.uk

Export Customers

Tel: +44 1522 503250

Email: export@lincat.co.uk

Opening Hours

Monday - Friday:

8.30am - 5pm